

New Benchmarks for Success in Public Record Request Management

Connecting & Interacting Today



Questions

Submit your questions via the Zoom Q&A console



govCommunity

See additional resources and chat after the webinar



Chat

Your peers are in the chat. We encourage you to connect there!



Granicus is Transforming How Government and People Connect Digitally



Today's Speakers



John Donovan

Director,
Local Government,
Granicus



Matt Russell

Enterprise Account Executive, State Government, Granicus





Today's Agenda

- 1 Is Your Job Getting Harder?
- 2 Public Record Complexity Trends
- 3 What Can Be Done About Complexity?
- 4 Next Steps and Questions



Is Your Job Getting Harder? Yes!

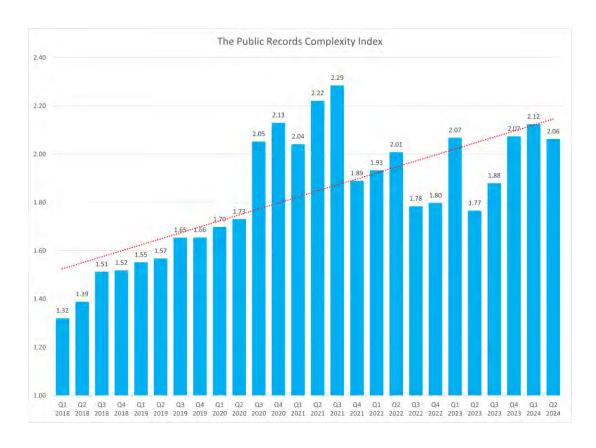
Managing Records Requests is a Significant Challenge

Public Records Complexity Increasing



56% increase

In complexity since 2018





As reported by Government Technology, NACo, and WIRED

ARTIFICIAL INTELLIGENCE

Governments Adjust Policies Amid Flood of Al Record Requests

An onslaught of Right-to-Know requests submitted through artificial intelligence tools has raised the eyebrows of public records clerks in governmental agencies across Pennsylvania.

August 14, 2024 • Russ O'Reilly, Tribune-Democrat



Election Workers Are Drowning in Records Requests. Al Chatbots Could Make It Worse

Experts worry that election deniers could weaponize chatbots to overwhelm and slow down local officials.



Misinformation, frivolous record requests bog down election offices







Managing Records Requests is a Significant Challenge

- **>>**
- Staff shortages demand ultimate efficiency.
- A 2023 study found job openings hit a 20-year high.
- 77% say staff leaving has placed a strain on their workload; 59% are considering leaving.
- *>>>*
- Non-compliance lawsuits are rising: Up 45% since 2014.
- Cost of non-compliance varies by state and violation.
- **>>**
 - Legacy tech maintenance often uses 80% of IT budgets.
 - Outdated systems cost governments a lot of time and money and increase cybersecurity vulnerabilities.
- 313% increase in data breaches, unauthorized access, and insider threats in 2023.
 - \$7.5 billion spent by local governments
 responding to ransomware attacks in 2019 alone.

New bill in N.C. legislature could allow further access to public records, more transparency

By Moss Brennan moss.brennan@wataugademocrat.com Apr 14, 2021 🗣 0

Lawsuit says video of St. Louis jail altercation destroyed or withheld

Robert Patrick Oct 8, 2021

POLICE REFORM

New Policies Require NYPD to Release Body Cam Footage, Disciplinary Records

MICHIGAN

Michigan State Police confirm use of text messaging app Signal; deny FOIA violations

Ransomware Attack Will Cost Baltimore
Over \$18 Million

Ransom cyberattacks growing, report finds



What Factors are Driving this Increase in Complexity?

Legislation Changes

- 1. New release/retention schedules
- 2. New exemptions
- 3. New reporting requirements
- 4. New types of responsive records:
 - ✓ Police personnel files
 - ✓ Bodycam video
 - Reclassification of records as now responsive (such as adding state legislature records)





Examples of Relevant Legislation

New bills in 2024

- 1. Alabama SB 270: faster **turnaround** of 15 days standard requests, 45 days time-intensive requests.
- 2. California AB 1785: "home address" **exemption** for elected and appointed officials.
- 3. Connecticut HB 5523: limitations on **interagency** records (must come from originating agency).
- 4. Nebraska Bill 43: prohibiting **fees** for time spent reviewing records & increasing free staff time from 4 to 8 hours.

47 out of 50 states passed new PRR laws since 2023.



What Factors are Driving this Increase in Complexity?

Technology Changes

- ✓ Email
- ✓ Text Messages
- ✓ Social Media Posts
- ✓ Al Powered Requests
- ✓ Chat Bot Powered Requests

- ✓ Drone Footage
- ✓ Bodycam Video
- ✓ Self-Destructing Messages
- ✓ Online Meeting Recordings, Transcripts, and Chats





What Factors are Driving this Increase in Complexity?


Outside Influences

✓ Pandemic Shift to Remote Work

- ✓ Police Reform Movements
- ✓ Extreme Weather Events ✓ Staffing Shortages

Election Scrutiny

✓ Cyber Attacks







Today's Agenda

- 1 Is Your Job Getting Harder?
- 2 Public Record Complexity Trends
- 3 What Can Be Done About Complexity?
- 4 Next Steps and Questions



Benchmark Explanation and Methodology

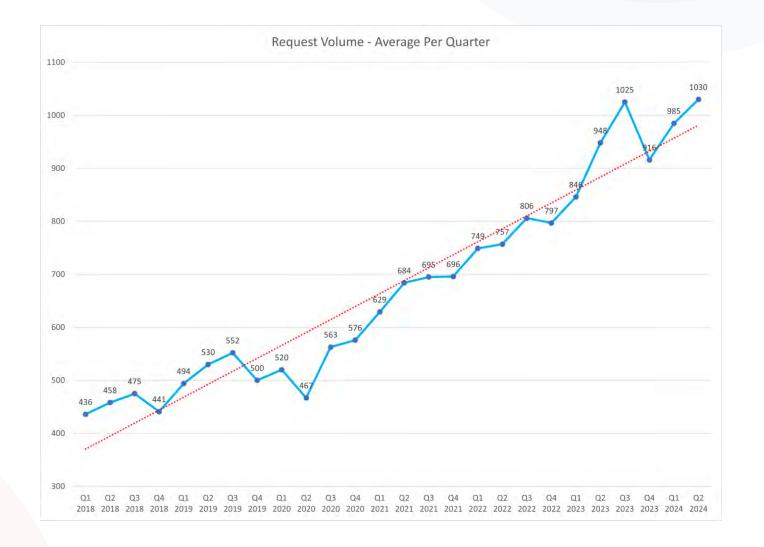
Our benchmark report offers an overview of the eight key factors identified by Granicus that add to complexity (and costs) in public records request processing.

These metrics have been tracked over hundreds of government agencies across the U.S. for the last seven years and counting. The increase cited is a compiled benchmark figure representative of large increases in five of the eight component metrics focused on the records themselves.




Request volume has skyrocketed since 2023

Trends: Request Volume







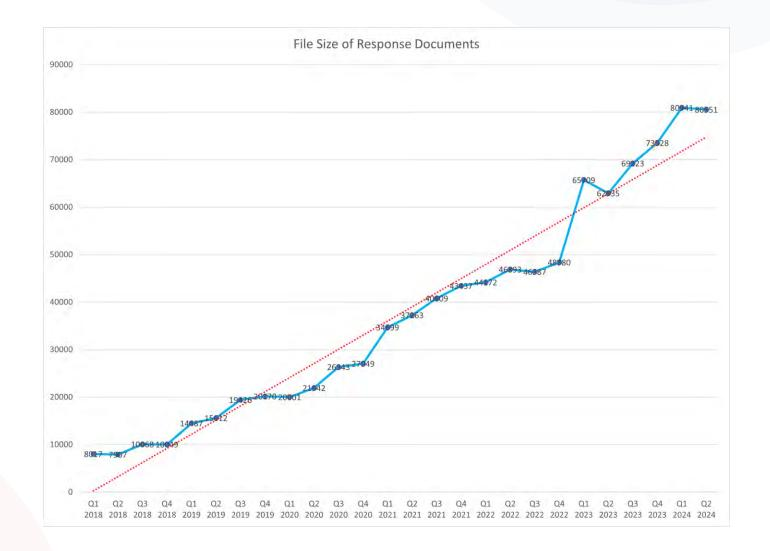


Poll: Does this volume increase align with your experience?

- 1. Yes
- 2. No

There has been a rapid increase in file size for responses

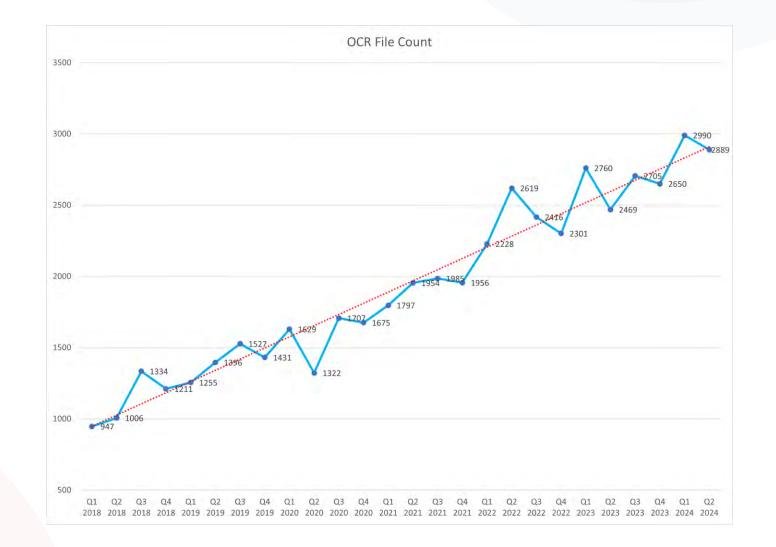
Trends: Records Marker





OCR file count has ticked up in 2024

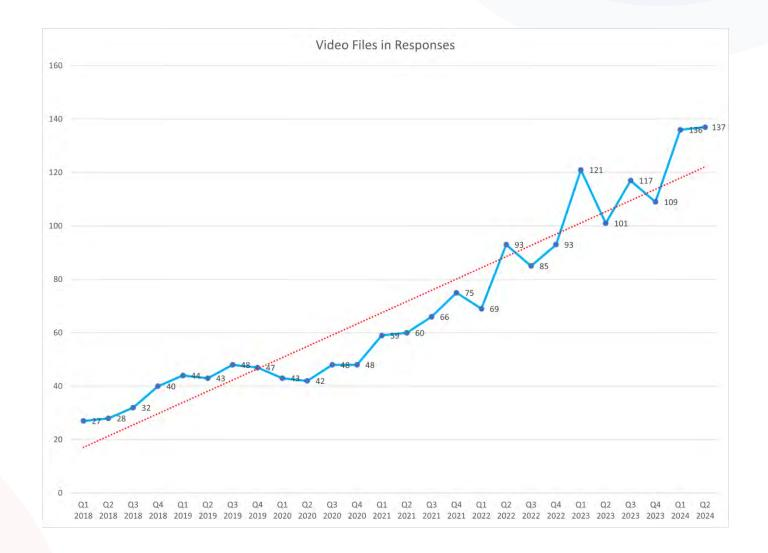
Trends: Records Marker





Responses including video files have jumped

Trends: Records Marker

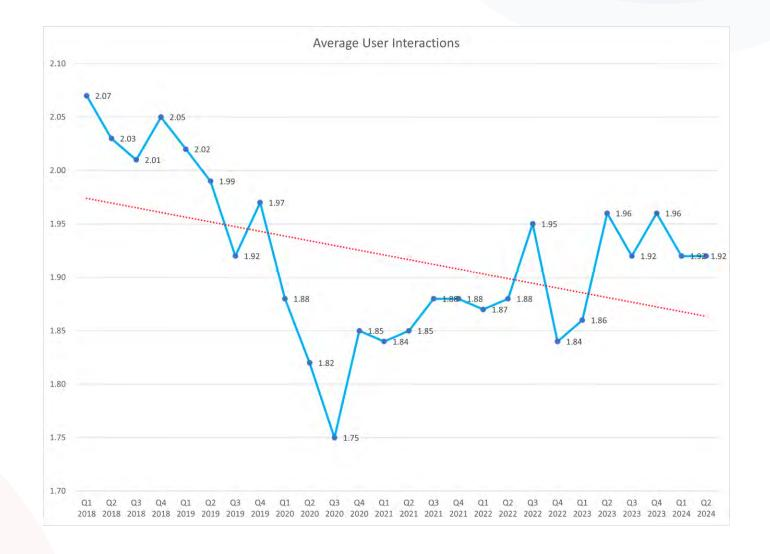




Average user interactions down since 2018, but up since 2020

Trends: Activities Marker

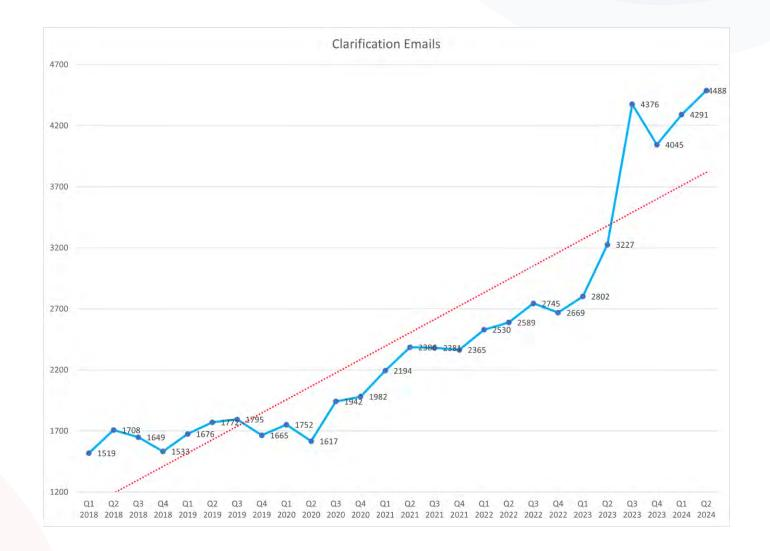
61% decrease since 2018





Clarification email volume has jumped since 2023

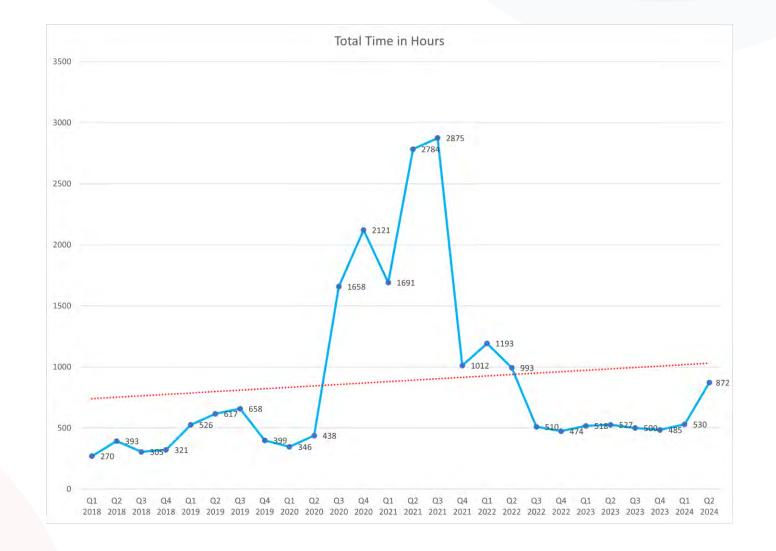
Trends: Activities Marker





Total time spent on a request ticking up in 2024

Trends: Activities Marker







Today's Agenda

- 1 Is Your Job Getting Harder?
- 2 Public Record Complexity Trends
- 3 What Can Be Done About Complexity?
- 4 Next Steps and Questions



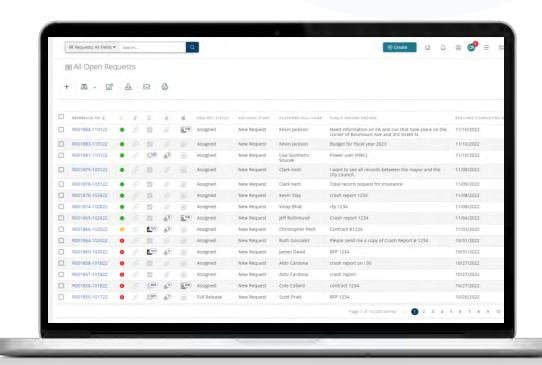
What can be done about complexity?

Find the right people and processes for your organization!



Moving Beyond Print Outs, Email, Spreadsheets, and Sharpies





Public Portal

Staff Portal

Complexity Neutralizers

10+ technology solutions that solve the complexities outlined in the report:



Request Volume

GovQA features that reduce volume by 20% on average:

- Predictive Deflection
- Similar Request Linking
- File Reporting
- Search Relevancy



Video Files

GovQA features that reduce processing time on video files:

- Al-enabled Video Redaction*
- Delete Folders



Size & Quantity of Files

GovQA features that neutralize file size and quantity pains:

- Bulk Actions
- PST Email Extraction/De-duping*
- Laserfiche Integration
- Recycle Bin



Machine-Readability (OCR)

GovQA features that simplify searchability and redaction of scans:

- Image Convert-OCR*
- OCR All Pages



Clarification Workload

GovQA features that reduce clarification workload and delays:

- Optimized Intake
- Response Templates
- Cancel Customer Message
- Smart Summaries



Total Time Spent

GovQA features that reduce overall processing time by 30-75% on average:

- Automated Workflows
- User Preferences: column chooser



Complexity Neutralizers

Guided Change Management

is key to reducing Total Time Spent processing requests

Compliance is not a static goal. To keep up with and neutralize complexity from:









Legislation Changes

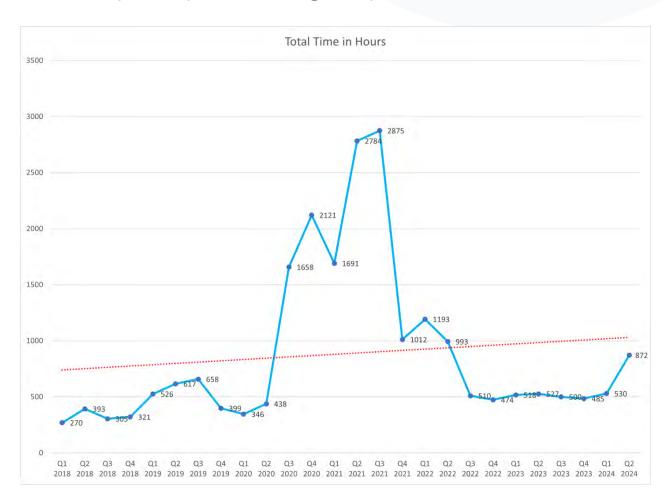
Technology Changes

Outside Influences

Org Structure

you need scalable, configurable solutions built for change and supported by consultative partners with deep expertise to align your unique processes with best practices and automated workflows.

The result is continuous improvement, operational efficiency, and a reduction in time spent processing requests.





Today's Agenda

- 1 Is Your Job Getting Harder?
- 2 Public Record Complexity Trends
- 3 What Can Be Done About Complexity?
- 4 Next Steps and Questions



Questions?



John Donovan

Director, Local Government, Granicus



Matt Russell

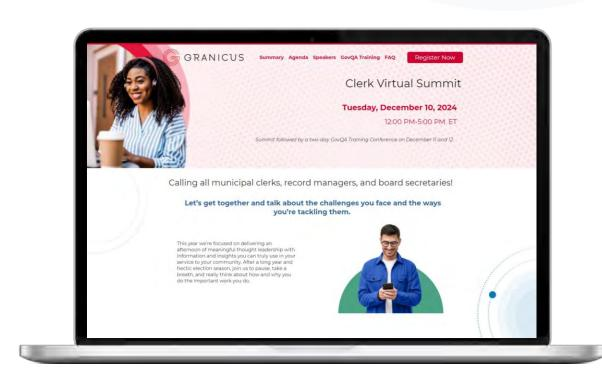
Enterprise Account Executive, State Government, Granicus



Ways to Connect

Upcoming Learning Opportunities



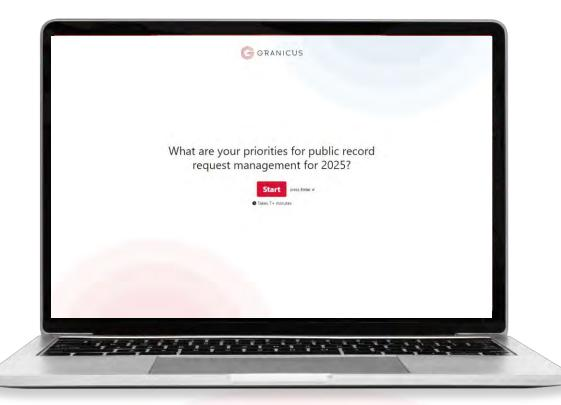


Clerk Virtual Summit

Dec. 10 | 12 - 5:00 p.m. ET








One more way to connect: Take the Survey!

- 4th year of the survey (since 2019)
- Survey collects qualitative data
- Supports the quantitative data in the quarterly Public Records Request Complexity Benchmark Report







Poll: Would you like more information on best practices for PRR management?

- 1. Yes
- 2. No

Thank you!